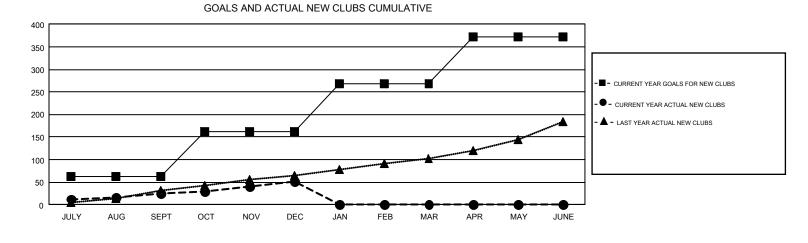


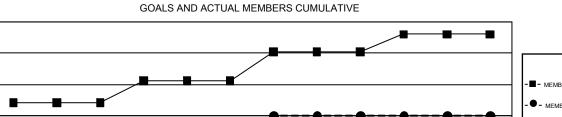
## GMT MONTHLY MEMBERSHIP PROGRESS REPORT

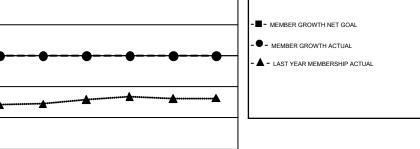
## GAT Constitutional Area 1

REPORT DOES NOT INCLUDE CLUBS IN UNDISTRICTED AREAS.

Clubs				Members				
RESULTS FOR 2017-2018				RESULTS FOR 2017-2018				
QUARTER	NEW CLUB GOAL	NEW CLUBS	DROPPED CLUBS	QUARTER	MEMBER GROWTH NET GOAL	MEMBER GROWTH ACTUAL	DROPPED MEMBERS ACTUAL (including transfers)	
JULY/AUG/SEPT	62	26	64	JULY/AUG/SEPT	1,636	7,595	11,416	
OCT/NOV/DEC	100	26	131	OCT/NOV/DEC	2,826	7,614	10,824	
JAN/FEB/MAR	107	0	0	JAN/FEB/MAR	3,730	0	0	
APR/MAY/JUNE	104	0	0	APR/MAY/JUNE	2,242	0	0	







-12K JULY AUG SEPT OCT NOV DEC JAN FEB MAR APR MAY JUNE

DROPPED CLUBS: 195		4,705 CLUBS OF 11,571 ADDED 1 OR	GENDER DISTRIBUTION		
		MORE NEW MEMBERS	MALE	214,932 (68.75%)	
			FEMALE	97,682 (31.25%)	
DROPPED MEMBERS					
DECEASED	2,292	CLICK HERE FOR CUMULATIVE	TOTAL FAMILY UNIT MEMBERS		58,161
CLUB CANCELLED1,506OTHER18,436		MEMBERSHIP DATA	FAMILY MEMBERS PAYING HALF		
					29,829
TOTAL	22,234		DUES		

MBR0200

12K

8K

4K

0K

-4K

-8K

© Copyright 2018, Lions Clubs International, All Rights Reserved.